Political Management based on Economic Stringency and Strategic Budgets





Bilbao

Home to around half the population and economic activity of the Basque Country...

Basque country

Population: 2.172.175 Per capita GDP: € 32.133

Metropolitan Bilbao

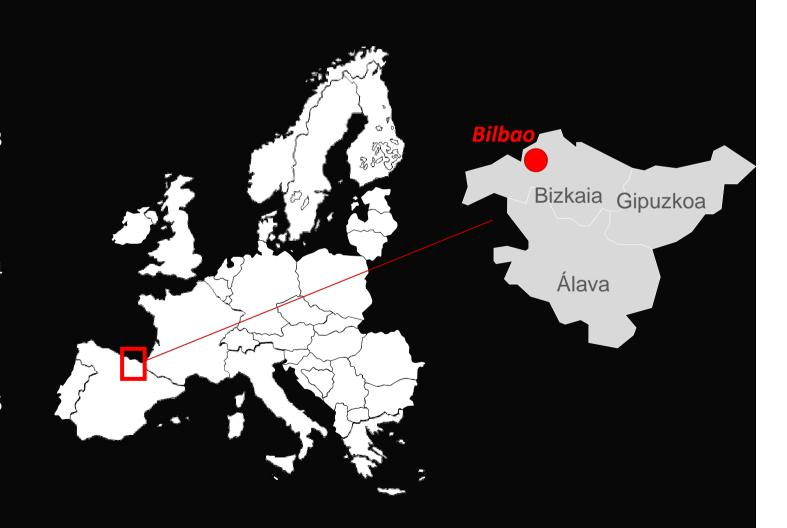
Population: 953.152

Per capita GDP: € 32.924

Municipality of Bilbao

Population: 354.860

Per capita GDP: € 26.225




Third City with best reputation in Spain...

2008	2009	2010	Ciudad	Puntuación
1°	1°	1°	Madrid	1.000
2°	2°	2°	Barcelona	987
5°	5°	3°	Bilbao	805
4°	4°	4°	Zaragoza	688
8°	10°	5°	Donostia - San Sebastián	666
3°	3°	6°	Valencia	656
14°	18°	7°	Vitoria	623
7°	8°	8°	Málaga	616
11°	9°	9°	Murcia	608
20°	16°	10°	Santander	607



The study identifies the best cities to live, work, visit, study and do business.



A City with its own culture and traditions...







A City that has suffered an extraordinary transformation...





Renovation of the City:

Major investments in infrastructures...
















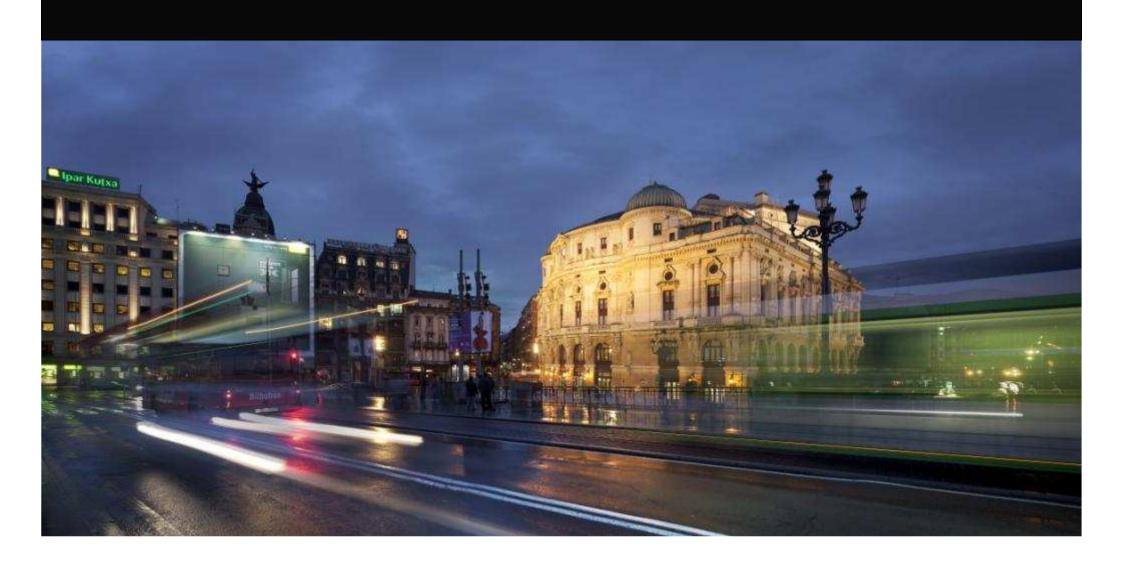
Frank O. Gehry Norman Foster Zaha Hadid Alvaro Siza Rafael Moneo Arata Isozaki

A City that has come from industry to a knowledge-based economy...



Urban regeneration:

Economic and social development of the City...



An internationally recognized model...



- Cities Awards for Excellence
- European Healthy City Award
- 2004 Città d'Acqua
- European Urban and Regional Planning Awards
- Award for Management Culture
- IsoCaRP Awards for Excellence
- European Urban and Regional Planning Awards
- 2007 European Enterprise Awards (Bilbao la Vieja)
- Selected to attend the Shanghai World Expo 2010
- Lee Kuan Yew World City Prize
- Liveable Communities Awards 2011

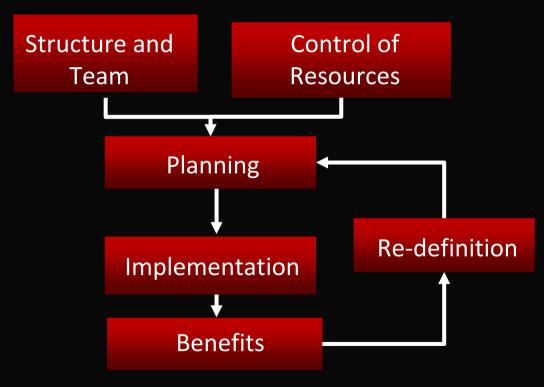





THE PROJECT



Different phases in its political management







In 2009: Less indebted City in Spain...

In 2010: 20% reduce of the debt...


In 2011: the only large municipality at a national level that is <u>DEBT-FREE</u>...



Project objectives

Design and steer a project for the future of Bilbao...

GENERAL OBJECTIVE



Manage the available resources **effectively** and **transparently** in conjunction with the citizens in response to their needs.

1 Strategic Planning

Governance Plan 2007-2011

Strategic Budgets

2 Monitoring / Control

Control Table and Indicator System

Efficiency and Austerity
Plan

3 Transparency

4 Citizen Participation

Zero Borrowing

Resources and Budget



Total budget...

Governance Plan 2007-2011

191.983 €

Monitoring of the Governance Plan

(2007 and 2008)

33.879 €

TOTAL 225.862 €

Sustainability of the project

A long-term strategy...

Future

Budgetary income

Adjustment policies

Municipal borrowing

Austerity and efficiency policies



Development of new projects...



Intermodal Station



Green Belt



Zorrozaurre



San Mamés Berria



University in the San Mamés District



Abandoibarra

International promotion...

21-22 GIUGNO?

The Golds Manthrop & Sweets Dahl 29 November - 1 Decompos 2011 Pine Cross Mrs. Marrottone, Spine

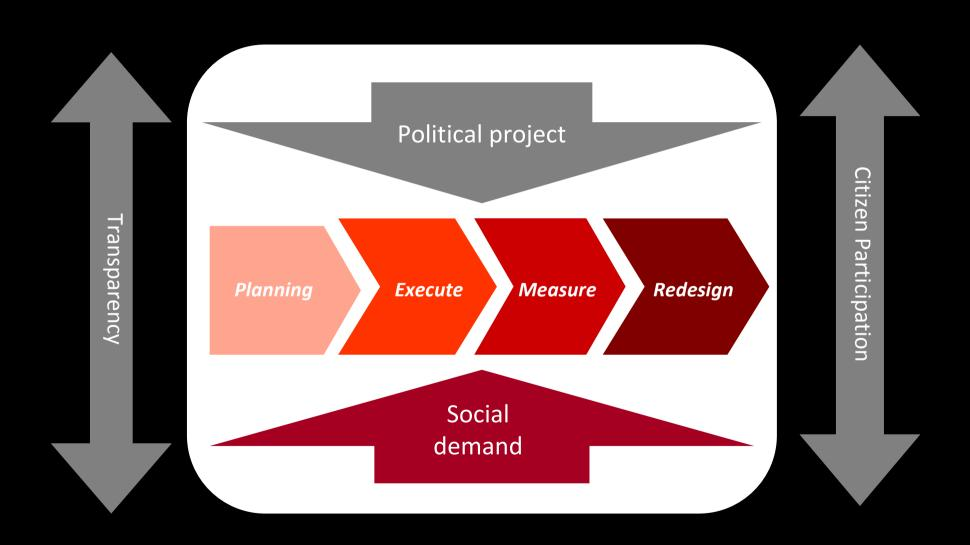
Seatrade



Bilbao-Bizkaia

Implementation of the project

Implementation of projects based on strategic objectives...



Two tools for the strategic planning...

Governance Plan 2007-2011

Transfer of Political Objectives to Specific Action Plans, with their respective Monitoring Indicators.



Strategic Budgets

Transfer of Strategic Objectives for the Term of Office into Budgetary Commitments

Implementation of the Governance plan...

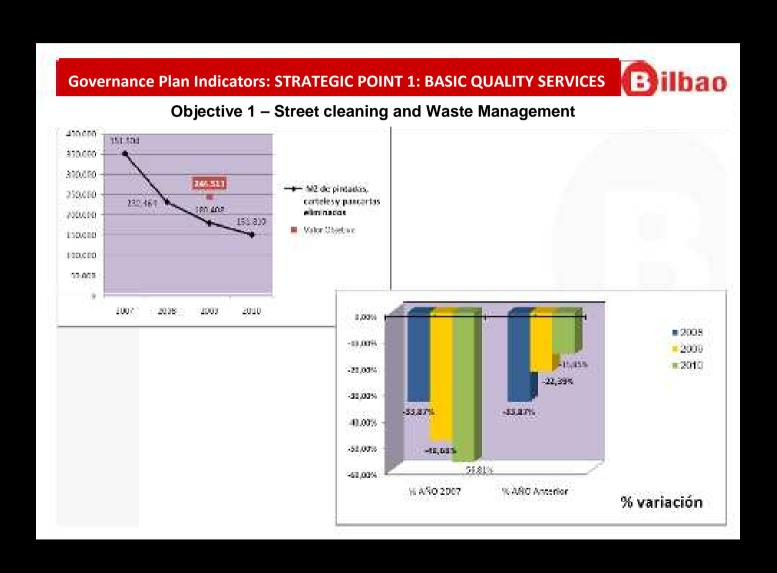




Establishment of Strategic budgets...

Traditional Structure Structure with Strategic Budgets Mayor's Office **Mayor's Office Budgets Economy Economy** Urban Culture Urban and Culture and Development Development Finance **Finance** $^{ u}$ Budgets

Implementation of a monitor and control system...



Implementation of an Efficiency and Austerity Plan...



High level of transparency...

- ☐ City of Bilbao's Civic Council
- Neighbourhood Urban Observatory
- Promoting the ICTs
- Participation in the event organized by the International Transparency Foundation in 2008, 2009 and 2010



MUNICIPAL	GLOBAL	
TRANSPARENCY	ASSESSMENT	

CITY	PUNCTUATION		
CITY	2010	2009	
Madrid	91,3	91,3	
Barcelona	88,8	90,0	
Valencia	38,8	43,8	
Sevilla	82,5	93,8	
Zaragoza	66,3	83,8	
Málaga	95,0	68,8	
Murcia	66,3	85,0	
Palma de Mallorca	91,3	53,8	
Las Palmas de G.C.	81,3	65,0	
Bilbao	100,0	97,5	
Alicante	57,5	73,8	
Córdoba	73,8	81,3	
Valladolid	65,0	70,0	
AVERAGE	70,2	64,0	

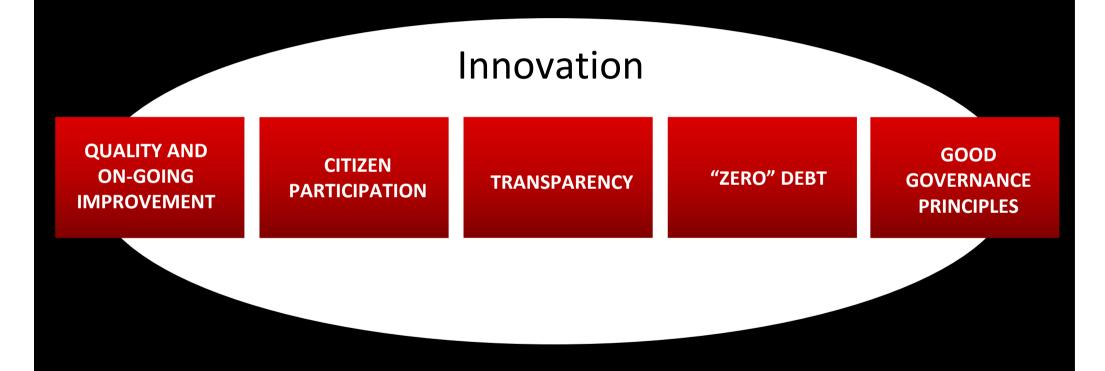
Citizen's participation...

- Area of Participation and District Councils.
- Sectoral Councils.
- Special plans for specific neighborhoods.
- Sectoral participation through specific instruments.



Innovation

High level of innovation in political management...



Results

Project results...

3

Bilbao City Council's positive economicfinancial situation

Completion of emblematic projects for the city

Increase in municipal transparency

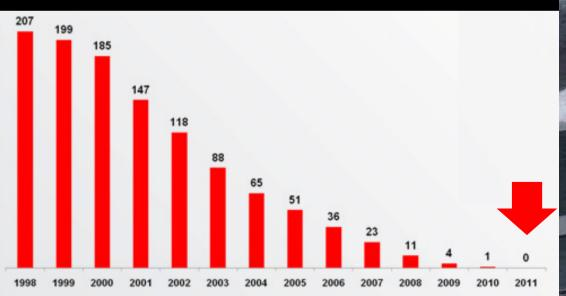
ZERO DEBT


POSITIVE CITIZEN
PERCEPTION OF MUNICIPAL
MANAGEMENT AND THE
FUTURE OF BILBAO

Positive economic — financial scenario in 2011...

ZERO DEBT

(As of April 2011)





Increase in the investment volume...







Next steps

An ongoing project...

Budget for 2012

5,35 % reduction

Continue with a Zero Debt





PROYECTO PRESUPUESTO

UDALA-AYUNTAMIENTO

2012

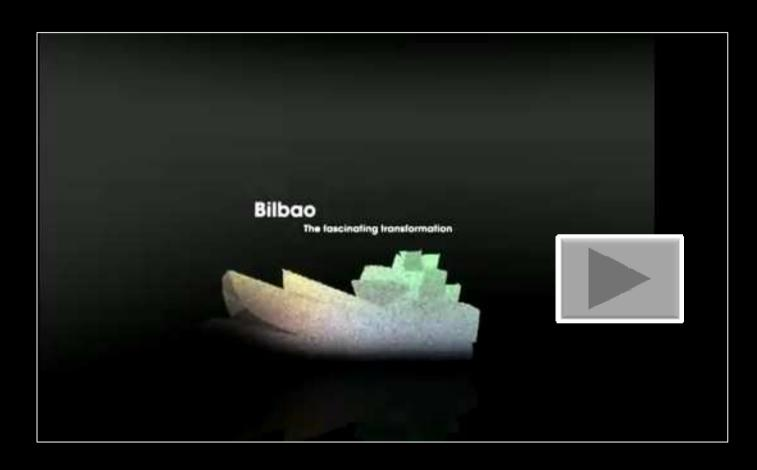
4 de noviembre 2011

Three main axis for 2012...

- ☐ Guarantee services and attention to citizens
- Implement an investment project to modernize Bilbao until 2015: investment in neighborhoods and modernization of the Old Town
- Maintain an attractive and live City form a business point of view



Bilbao: The Fascinating Transformation...



Thank you for your attention and you are all Welcome to visit us in Bilbao!

